# **Specifications**

# MOEN®

#### **DESCRIPTION**

- G1/2 inlet connections
- Metal construction with various finishes identified by suffix

#### **OPERATION**

• Controlled by induction

# **FLOW**

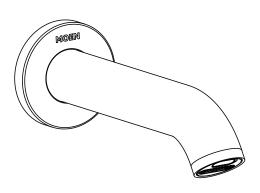
- Water flowrate is about 1.98L /min to 4.5 L/min at 0.1 MPa.
- Water flow difference is limited to 1.98 L/min minimum from 0.1 MPa to 0.3 MPa

### **STANDARDS**

Designed to meet CJ/T 164; GB 25501(Grade 1)

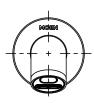
# WARRANTY

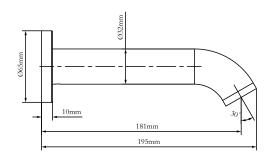
- 5 years limited warranty against leaks and drips
- 2 year warranty against electronic operation

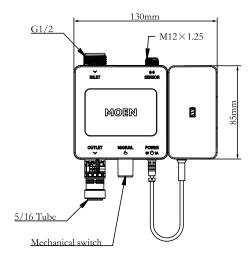


Sensor Single-Mouth Sensor Lavatory Faucet

MODELS: GN86220 series







CRITICAL DIMENSIONS DO NOT SCALE