Specifications

MOEN®

DESCRIPTION

- G1/2 inlet connections
- Metal construction with various finishes identified by suffix
- Temperature range: 0.1Mpa, 18 ℃ < T < 50 ℃ (Cold: 10 ℃ -15 ℃, Hot: 60 ℃ -65 ℃)

OPERATION

• Controlled by induction

FLOW

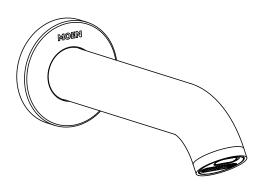
- Water flowrate is about 1.98L /min to 4.5 L/min at 0.1 MPa
- Water flow difference is limited to 1.98 L/min minimum from 0.1 MPa to 0.3 MPa

STANDARDS

• Designed to meet CJ/T 164; GB 25501(Grade 1)

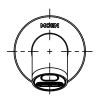
WARRANTY

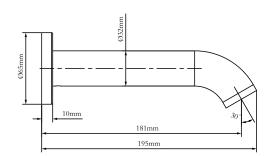
- 5 years limited warranty against leaks and drips
- 2 year warranty against electronic operation

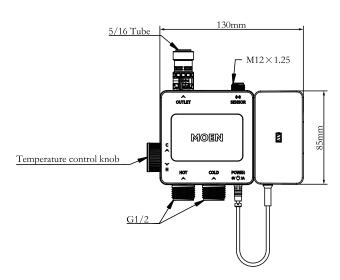


Sensor

Sensor Lavatory Faucet MODELS: GN86220A series







CRITICAL DIMENSIONS DO NOT SCALE